ИННОВАЦИОННАЯ ШКОЛА

Ю. А. Комарова И. В. Ларионова К. Грейнджер

Английский язык

Учебник для 5 класса общеобразовательных учреждений

Рекомендовано Министерством образования и науки Российской Федерации *(экспертиза 2011 г.)*

Учебник соответствует Федеральному государственному образовательному стандарту



Авторы:

Комарова Юлия Александровна, доктор педагогических наук, профессор, заведующая кафедрой интенсивного обучения иностранным языкам Российского государственного педагогического университета им. А.И. Герцена;

Ларионова Ирина Владимировна, зав. кабинетом иностранных языков Санкт-Петербургской академии постдипломного образования;

Научный редактор:

Александрова Ольга Викторовна, профессор, доктор филологических наук, зав. кафедрой английского языкознания МГУ им. Ломоносова, председатель секции романогерманской филологии Совета по филологии

Комарова Ю.А.

К63 Английский язык. Учебник для 5 класса общеобразовательных учреждений / Ю.А. Комарова, И.В. Ларионова, К. Грейнджер. — М.: ООО «ТИД «Русское слово — РС»: Макмиллан, 2011.

Учебник «Английский язык» для учащихся 5 класса входит в комплект учебников по английскому языку для средней школы. Он соответствует Федеральному государственному образовательному стандарту общего образования. Учебник входит в новую систему учебников для средней начальной школы «Инновационная школа».

> УДК 373.167.1:811.111*05(075.2) ББК 81.2Англ-9



© Ю.А. Комарова, 2011

© И.В. Ларионова, 2011

© ООО «ТИД «Русское слово — РС», 2011

© Torgovo-izdatelsky dom «Rousskoye Slovo — RS», Macmillan Publishers Limited, 2011

Student's Book contents

Unit	Vocabulary	Grammar	Speaking	
My World Page 5	 Numbers Family Classroom objects Places in a town 	 Possessive adjectives Possessive 's Plural nouns any, a / an; the Prepositions of place 	 Talking about family relationships Saying where things are Describing places in a town / city 	
All about School Page 19	 School subjects Everyday objects Food 	 Prepositions of time have / has got a / an; some, any Countable and uncountable nouns 	 Telling the time Talking about a school timetable Talking about things we've got Talking about food Talking about quantity 	
Work and Play Page 30	 Everyday and classroom activities Transport 	 Present simple Prepositions of time (at, in) Adverbs of frequency Imperative 	 Talking about daily routine Talking about being a good friend Giving instructions 	
REVISION Ur	nits 1–3 Page 47	7		
My Tidy World Page 49	 Everyday objects and activities Materials Containers 	 Present continuous Present simple Expressions of frequency Adverbs of frequency Object pronouns 	 Talking about things we are doing now Talking about how often we do things Talking about materials 	
Comparing People, Animals or Things Page 63	 Adjectives Animals 	 Comparative and superlative adjectives Object pronouns 	 Comparing two people, animals or things Comparing three or more people, animals or things 	
Rules Page 77	 Clothes Sports actions Traffic 	 have to (obligation) can (permission) must (obligation) 	 Talking about things we have to do at home and at school Talking about sports and traffic rules 	
REVISION Ur	nits 4–6 Page 91	1		
Life in the Past Page 93	 Occupations and jobs Everyday activities 	 Past simple (to be) Past simple questions Past simple (regular and irregular verbs) 	 Talking about the past Asking questions about what people did in the past 	
B Telling a Story Page 107	 Everyday activities Seaside activities 	 Past simple Phrasal verbs Past time expressions Wh-questions 	 Talking about what we did in the past 	
Looking into the Future Page 121	 Everyday activities Show objects and activities Holiday activities 	 going to (plans and intentions) will (future predictions) want / let's 	 Talking about plans and intentions Talking about future predictions Making suggestions Saying what we want and don't want to do 	
REVISION Units 7–9 Page 135				
			3	

Listening	Reading	Writing	Culture	Across the curriculum
 Listening to a conversation and a description 	 Reading a play 	 Writing an essay 'Where I Live' 	 Fact file: Wales 	 Geography: English-speaking countries around the world
 Listening to a description, a play and an interview 	 Reading an article 	 Writing an essay 'About My School' 	 Fact file: Schools in England 	 Language: Where do words come from?
 Listening to a story, an interview and a rap 	 Reading a story 	 Writing an essay 'My Journey to School' 	 Fact file: Children's hobbies in Ireland 	 Arts & Crafts: Origami
 Listening to a description, an interview and a story 	 Reading an interview 	 Writing a list of household chores 	 Fact file: Children's household chores in Britain 	 Science: Things made from recycled materials
 Listening to survey questions, a description and a quiz 	 Reading an entry from a reference book 	 Writing an essay about city or country life 	 Fact file: Natural wonders in Northern Ireland 	 Science: National flowers
 Listening to a description and a quiz 	 Reading a recipe 	 Writing about sports, school or traffic rules 	 Fact file: School rules in Scotland 	 Health & Safety: Safety rules
 Listening to a fact file, a story and a diary 	 Reading a tale 	 Writing a diary of a school trip 	 Fact file: A history of trainers in the USA 	 ICT: Information and communication technologies
 Listening to a conversation, a story and an autobiography 	 Reading a story 	 Writing an autobiography 	 Fact file: Ecology in New Zealand 	 Art: Famous Russian art and culture figures
 Listening to survey questions, a diary and a conversation 	 Reading an email 	 Writing about a perfect holiday centre 	 Fact file: Tourist attractions in Canada 	 Language: The future of English



Unit contents:

 Vocabulary Numbers; family; classroom objects; places in a town
 Grammar Possessive adjectives, possessive 's; plural nouns; the (definite article); prepositions of place; any, a/an
 Skills Talk about family relationships Say where things are Describe places in a town / city

Listen to a conversation and a description Read a play Write an essay 'Where I Live'

Across the curriculum Geography Culture spot Wales

amily quiz

1 Which of these people are male and which are female?

brother sister aunt uncle grandfather grandmother niece nephew

- 2 What do we call two brothers or sisters who were born at the same time?
- **3** My mother's brother has got a son called Mark. Mark's sister is called Julia. Julia is my

a) aunt b) cousin c) niece



My sister is four months old. Who is the youngest person in your family?





15 11 2011 18:45:15

1 My Family

Pronunciation and vocabulary

1 0.00 Listen and practise saying these words.

brother aunt grandmother pet father cousin grandfather sister uncle mother twins niece nephew

2 Look at the picture. Guess who is who in Mandy's family. Use the words in exercise 1.

Rudolph – Mandy's brother



Listening and reading

3 (0.00) Listen to the dialogue. What are the missing words?

Mandy Kate Mandy Kate Mandy Kate Mandy Kate Mandy Kate Mandy Kate Mandy	This is a photo of my family. Oh, right. Who are Gordon and Vera? They're my grandparents. Gordon's my grandfather and Vera's my Wow! How old are they? Gordon's a hundred and one and Vera's ninety-nine. And Martha and Vincent are your parents, right? That's right. Martha's my and Vincent's my Great. And who's Bernard? He's my and Cynthia's my And who are Sam and Pam? They're my Cool. Are they twins? Yes, they are. And they're four years old. And Bernard and Cynthia are their parents. That's right. And Rudolph's my and Helga's my
Kate	And Bonehead and Cactus are your
Mandy	Yes, that's right.

- 4 Work with a classmate. Look at the picture and ask and answer about Mandy's family.
 - Who's Gordon?
 - He's Mandy's grandfather. How old is he?
 - He's a hundred and one. Wow!
- **5 (0.00)** Listen to the dialogue again. Then read it in pairs.





- 6 Act out the dialogue in exercise 3.
- 7 Write the names of some people in your family and show the list to a classmate. Then ask and answer:
 - Who's Sasha?
 - He's my nephew.
 - How old is he?
 - He's only one.
- 8 Speak about your classmate's family.
 - Sasha is Olga's nephew. He's only one.

Vocabulary

9 (0.00) Listen to the numbers and read them.

21	twenty-one	31	thirty-one
22	twenty-two	40	forty
23	twenty-three	50	fifty
24	twenty-four	60	sixty
25	twenty-five	70	seventy
26	twenty-six	80	eighty
27	twenty-seven	90	ninety
28	twenty-eight	100	a hundred
29	twenty-nine	101	a hundred and
30	thirty		one

10 Do the sums.

1 Twenty-three plus sixty-eight equals ninety-one.

1	23 + 68 = ?	4	80 – 31 = ?
2	47 – 37 = ?	5	305 + 160 = ?
3	19 + 46 = ?	6	117 – 17 = ?

Grammar

11 Look at the picture of Mandy's family. Complete with their, my, his, her, our, its and the names.

1 My name's Rudolph.





0.00 Now listen and check.



12 Make true sentences about Mandy's family.

1 Bernard is Rudolph's uncle.

- **1** Bernard is ... uncle.
- 2 Mandy is ... niece.
- **3** Rudolph is ... nephew.
- 4 Mandy, Helga and Rudolph are ... cousins.
- **5** Gordon and Vera are ... grandparents.

Check your English

13 (0.00) Look at the picture of Mandy's family and listen to the questions. Answer with:

Yes, he/she is. No, he/she isn't. Yes, they are. No, they aren't.

14 Make six true sentences about you and your classmates with This is my/your/his/her/our/their ... and things in the classroom.

This is our desk.

2 My Desk Is a Mess

Pronunciation and vocabulary

1 (0.00) Listen and practise the -s (-es) endings.

[z]	pens rubbers magazines bags posters chairs
[s]	books desks sweets socks T-shirts
[iz]	pencil cases hairbrushes boxes

2 (0.00) Listen to the words and find them in the picture. Listen again and practise saying these words.

rubber – e

rubber sweets magazine homework chair desk hand books pencil case bag posters hairbrush ruler pencil sharpener chocolate


Listening and reading

- **3 O0.00** Listen and complete the dialogue. Then read it.
 - Della What's the matter, Molly?
 - Molly My desk is a mess! Where are my (1) ... ?
 - **Della** They're under the (2) Look, they're next to your bag.
 - Molly Oh, yes. Thanks, Della. And where's my (3) ... ?
 - Della Look. It's on the (4)
 - Molly Oh, yes. Oh, dear. Where are my (5) ... ?
 - Della Look. They're in your (6)
 - Molly Great. Oh, no! Where's my (7) ... ?
 - Della Don't worry, Molly. It's in your (8)
 - Molly Oh, yes. Thanks a lot, Della.



Real English

Oh, yes. Thanks (a lot). Look. Oh, dear.



- 4 Answer these questions. 1 Her books.
 - 1 What's under the desk?
 - 2 What's in Molly's hand?
 - 3 What's in the pencil case?
 - 4 What's on the chair?
 - 5 What's next to the bag?
- 5 (0.00) Listen to the dialogue again. Then read it in pairs.





- 6 Act out the dialogue in exercise 3.
- 7 Work with a classmate. Take it in turns to ask questions about Molly's desk.
 - Where are the sweets?They're in the pencil case.
 - Where's the rubber?
 - It's on the chair.
- 8 Now ask and answer about your desks. Use in, on, under, next to.

1 Where are the pencils? They're on the desk.

- 1 Where are the pencils?
- 2 Where's the rubber?
- 3 Where's the pencil case?
- **4** Where's the homework?
- 5 Where are the books?
- 6 Where's the pencil sharpener?
- 7 Where are the pens?
- 8 Where's the bag?

Grammar



9 Look at the picture of Molly's desk. Complete the questions.

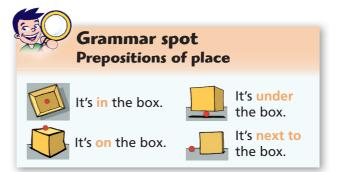
1 Where are the books? They're under the desk.

- 1 Where are ...? They're under the desk.
- 2 Where is ...? It's on the chair.
- **3** Where are ...? They're in the pencil case.
- 4 Where is ...? It's next to the chair.
- 10 a) Write four sentences about things in your classroom. Don't show your classmates.

They're in my bag. It's under Marina's desk. They're on the wall. It's next to the teacher's desk.

b) Now read your sentences to the class. Can your classmates guess?

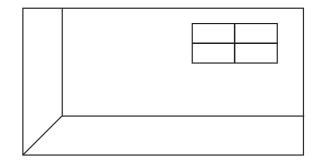
- They're in my bag.
 - Your books?
- 🗩 lt's under Marina's desk.
 - Her bag?



11 **• 0.00** Sing the song 'My Sister Jessie' on page 137.

Check your English

12 (0.00) Copy this drawing onto a piece of paper. Then listen and draw.



13 Now work with a classmate. Ask and answer questions about your drawing. Use: Where's / Where are ... ? and It's / They're ...


Are your drawings the same?

Language guide p17

3 My Dream Town

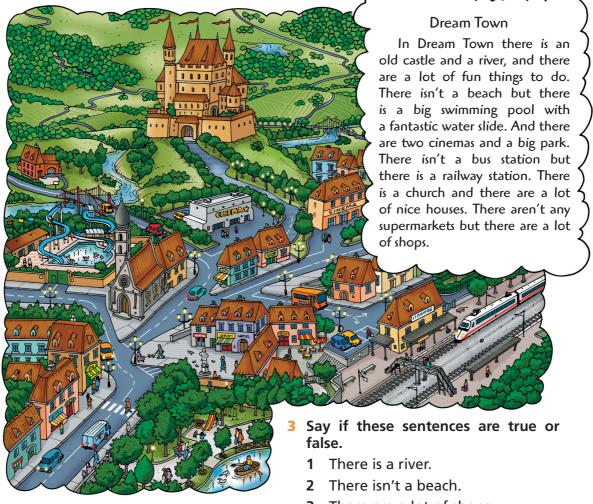
Pronunciation and vocabulary

1 (0.00) Listen to the words. How many of these places can you find in Dream Town in exercise 2? Listen again and practise saying the words.



Listening and reading

2 (0.00) Listen to the text about Dream Town and read it.

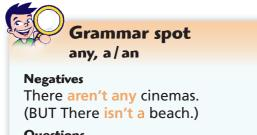


- **3** There are a lot of shops.
- 4 There is a bus station.
- 5 There aren't any cinemas.



- 4 a) What is your favourite place in Dream Town? Write it down on a piece of paper.
 - b) Compare the results with your classmates. What's the class' favourite place?
- **5** Speak about Dream Town.

Grammar



Questions Are there any shops? (BUT Is there a river?)

Language guide p17

6 a) Complete the sentences about Dream Town. Use a / any.

1 Are there any bridges?

- 1 Are there ... bridges?
- **2** Is there ... swimming pool?
- 3 Is there ... restaurant?
- 4 Are there ... bus stations?
- 5 Is there ... hotel?
- **6** Are there ... supermarkets?
- b) Complete the sentences about Dream Town. Use: There is/There isn't/There are/There aren't/Is there/Are there.

1 There isn't a beach.

- 2 Is there a castle?
- 1 ... a beach.
- **2** ... a castle?
- 3 ... a lot of shops.
- 4 ... any supermarkets?
- 5 ... a railway station.
- 6 ... any supermarkets.
- 7 Now write short answers about the place where you live using the questions from exercise 6 (a). Use:

Yes, there is./Yes, there are. No, there isn't./No, there aren't.

Vocabulary

8 Read the words and guess their meanings.


café museum stadium sports centre

- 9 Now use the words from exercise 8 to complete the sentences.
 - 1 There are a lot of pictures in a
 - 2 There are two swimming pools in the
 - **3** There is a big We play football there.
 - 4 There are a lot of snacks and drinks in my favourite





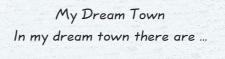
How can you remember new words? Draw a picture and write the initial letters.



- **10** Draw a map of your dream town. Let your classmate guess what there is in your map.
 - Is there a swimming pool?
 - Yes, there is.
 - Are there any schools?
 - Mo, there aren't.

Writing

11 Now write a description of your dream town.



Check your English

12 (0.00) Listen to Rosie describing her dream town. Write a list of the places in her town.



13 Write eight true sentences about the place where you live. Use: There is a ... There isn't a ... There are a lot of ... There aren't any ...

Now tell your classmates about it.

4 The Place Where I Live

Reading

1 Read John's answers to the questionnaire.

_	Quest	io	nnaire		Jee	14 18 12	
		\sim	$\overline{\mathbf{x}}$				
1	Where is your h	ome	e?				
7	My home is	in in	a city a town a village ✓ the country		John	Connolly, 11, Ballycarry, N 5 What is your dre	
2	How many of th	ere	places are near	/our l	nome?	My dream place	
	park	✓	cinema				
	swimming pool		shops	✓			and the second
	castle	✓	bus stop	\checkmark			TIM
	railway station		supermarket			in a big city	in the country
	school		café/restaura	nt 📃		man that	
3	3 What is good about the place where you live?						
	It's very beautiful and there is a park. in the mountains by the sea						
4	4 What is bad about the place where you live?						
	There are only two shops in the village and my school is a long way from my home.Image: Constraint on an island						

2 Tell the class about the place where John lives.

Listening

- **3 (0.00)** Listen to Olga's answers to the questionnaire. Then read the answers choosing the correct words.
 - 1 My home is in a city / a town / a village / the country.
 - 2 There's a park/a cinema/a swimming pool/a school and there are two shops/two supermarkets/two restaurants near my home.
 - **3** My school is near my home./My friends live near my home./The place where I live is very beatiful.
 - 4 There isn't a park / a swimming pool / a cinema / a shop / a bus stop / a café / a school where I live.
 - 5 My dream place to live is in a big city / in the country / in the mountains / by the sea / on an island.
- 4 Tell the class about the place where Olga lives.



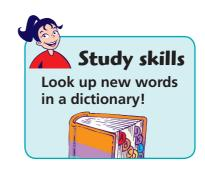
Skills Cross-cultural



- **5** Answer the questions of the questionnaire from exercise 1. Work with a classmate asking and answering the questions.
- 6 Tell the class about the place where you live.

Writing

7 Write about where you live with:



My home's in a city/town/village/the country.			
There is a/an		a/an	
There are two/three /a lot of	and	two/three /a lot of	
There isn't a/an	b+	there is a/an	
There aren't any	but	there are two/three /a lot of	

Where I Live

My home's in a small town. There are a lot of shops and two supermarkets. There's an old castle and there are two schools. There isn't a cinema but there is ...



Writing tip

- 1 and, but There are a lot of shops and two supermarkets. There isn't a cinema but there is a sports centre.
- 2 Use adjectives like big, small, old, new, nice. I live in a small town.

Culture spot

Fact file: Wales

Wales
Cardiff
Three million
20,779 sq km

Wales is a small country in Britain. There are lots of castles in Wales. The main cities are Cardiff, Swansea and Newport. There are two official languages: English and Welsh. There is a national holiday on 1st March to celebrate St David's Day.

Discussion

In pairs, compare Wales with your country.

Wales is smaller than Russia.

Your country fact file

Prepare a similar fact file about your country.





1 Read the dialogue quickly. Find out who is coming to visit.

	Katie is in her bedroom.	Your B
	Her mum knocks on the door.	
Mum	Katie? Is your bedroom tidy?	
Katie	Erm	
Mum	Katie?	
Katie	Well	
Mum	Oh, Katie! What a mess! Your	
	grandmother is visiting and she's	
	sleeping in here tonight.	
Katie	That's OK. What's the problem?	EAST
Mum	There isn't any space for her to put	RAD
	her things.	444
Katie	Yes, there is. There's an empty	
	cupboard next to the window.	
Mum Katie	That cupboard is too small. It's tiny.	
Katie	But Granny's small too, and she doesn't bring many things.	K
Mum	Katie, stop reading that book and	D
within	tidy your bedroom.	
	Five minutes later	K
Dad		L
Dad Katie	Katie? Yes?	
Dad	Can I come in?	к
Katie	Yes.	D
Dad	Katie, your mum isn't very happy.	_
Katie	Oh, dear. Why not?	
Dad	Because your bedroom is messy and	K
	your grandmother is sleeping here	K
	tonight.	D
Katie	But Mum's never happy with my	K
	room, Dad.	D
Dad	That isn't true. Your room is very	ĸ
	messy. Put your books on your desk.	D
	They're all over the floor.	
Katie	But I like sitting on the floor and	
Ded	reading.	N
Dad Katie	Where's your chair? It's there.	К
Dad	Where?	N
	It's next to the desk.	К
Dad	I can't see it. Is it under all those	_
Duu	clothes?	N



Katie Yes, it is.

- Dad Put the clothes away, Katie. Look, your wardrobe is empty.
- Katie But I'm reading now, Dad. Later ...
- Dad No, Katie. You always say 'later' and then you don't do it. You've got fifteen minutes to tidy your room.
- Katie But ...
- Dad No 'buts' fifteen minutes. Fifteen minutes later in the kitchen.
- Katie Hi, Mum.
- Mum Is your bedroom tidy?
- Katie Yes, it is.
- Dad Are your clothes in the wardrobe?
- Kate Yes, they are.
- Dad Are your books on your desk?
- Kate Yes, they are.
- Dad I don't believe it! Her bedroom is perfect. Everything is in the right place.
- Mum Hm ... that's strange. Why ...
- Katie Mum?
- Mum Yes?
- Katie Can I have some money? I want to buy a ticket for a pop concert.
- Mum & Dad Ha ha ha.

2 Read the dialogue again and choose the correct words.

- 1 The empty cupboard is too small / messy for Katie's grandmother.
- 2 Katie thinks her bedroom is all right / messy.
- 3 There are clothes / books on the floor.
- 4 Katie likes sitting on her bed / the floor.
- 5 Katie is reading / listening to music.
- 6 Katie tidies / doesn't tidy her room in the end.
- **3** Speak with a partner. Describe your bedroom and say what you do to keep it tidy.



1 (0.00) Listen and repeat.

peninsula mild temperate climate moderate temperatures

English-speaking countries around the world

English is an official language in many countries around the world. There are English-speaking countries on every continent. Let's look at some of them.

2 Point and name countries 1–5. Match the capital cities in the box with the countries.

Pretoria Ottawa New Delhi Valletta Canberra

3 What colour are these continents on the map?

Africa Europe Asia America Oceania

4 Read the texts.

Malta

Malta is a group of islands in the Mediterranean Sea. The capital of Malta is Valletta. Valletta is an old city by the sea. The islands lie 93km south of the Italian island of Sicily. Valletta has got a Mediterranean climate. This means there are very warm, dry summers and mild, wet winters.

5 Say if these statements are true or false.

- 1 New Zealand is one big island.
- 2 New Zealand is in the Mediterranean Sea
- **3** Valletta is an island.

PROJECI

your own country.

Plan

Make these headings in your notebook: Country 1: continent, location, capital city, climate. Country 2: continent, location, capital city, climate.

Research

Find out information about the two countries and make notes under the headings.

New Zealand

New Zealand is an island country in the Pacific Ocean. There are two main islands -North Island and South Island – and lots of smaller islands. The capital of New Zealand is Wellington. It is on the south-western end of North Island by the sea. Wellington has got a temperate climate. This means there are moderate temperatures all year. The city is also windy all year and there is a lot of rain.

- 4 Wellington is by the sea.
- 5 The climate in Valletta changes in the winter.
- 6 It often rains in Wellington.

Find some facts about another English-speaking country and about

Prepare

Write two short texts (similar to the texts in exercise 4). Ask your teacher to correct your texts.

Present your material

Copy the corrected texts onto a piece of paper and make a classroom display. Add some pictures if you like!



Grammar

Притяжательные местоимения

Личное местоимение	Притяжательное местоимение
I	my
you	your
he	his
she	her
it	its
we	our
you	your
they	their

Притяжательный падеж имён существительных

- Притяжательный падеж указывает принадлежность предмета или лица кому-либо.
- Притяжательный падеж существительных в единственном числе образуется путём прибавления к существительным окончания -'s (т. е. знака апостро́фа и буквы s).
 He is Mandy's grandfather.
- Притяжательный падеж существительных во множественном числе образуется путём прибавления к ним одного только апостро́фа.
 - This is the Glows' pet.
- Притяжательный падеж существительных, образующих множественное число не по правилам, формируется путём прибавления к ним окончания -'s.
 - These are the children's bags.
- Если необходимо сказать, что кто-то или что-то принадлежит двум и более лицам, то окончание -'s прибавляется только к последнему существительному.
 - These are Gordon and Vera's grandchildren.

Определённый артикль

 Слово the — определённый артикль.
 Определённый артикль ставится перед существительными как в единственном, так и во множественном числе. Определённый артикль употребляется с существительным, обозначающим уже известный, повторно упомянутый, предмет.

This is a book. The book is on the table.

 Определённый артикль употребляется, когда понятно, исходя из ситуации, о чём или о ком идёт речь.

Where's the rubber? It's on the desk.

 Определённый артикль употребляется с существительным, обозначающим единственный в своём роде предмет.
 The Sun is beautiful.

The Juli is Deautilu

Предлоги места

Where's the hairbrush?





It's on the table.





It's **under** the chair.

It's next to the bag.

any, a / an

 Местоимение **any** употребляется в отрицательных предложениях в значении «нисколько» и вопросительных предложениях в значении «несколько», «немного».

There aren't any cinemas. Are there any shops?

 Местоимение **any** никогда не употребляется с исчисляемыми существительными в единственном числе. В этом случае с существительными употребляется неопределённый артикль **a/an**.

There isn't a cinema.



Check you can do these things.

1 I know the names of nine family relationship words.

Unscramble the words.

1 grandfather

- 1 gfrndatareh
- 6 streis

- 2 theraf
- 7 gmorahdntre 8 cnelu
- 3 tuna 4 hrobetr
- 9 unicos
- 5 thmoer

2 I can talk about family relationships using the possessive 's and possessive adjectives.

Look at Tom's family tree. Answer the questions.

1 She's Justin's mother. She's his mother.

- 1 Who is Susan? (Justin)
- 2 Who is Tom? (Jane)
- 3 Who are Justin and Linda? (Tom)
- **4** Who are Howard and Faith? (Linda)
- 5 Who is Richard? (Justin)
- 6 Who is Graham? (Linda)

3 I can say where things are.

Answer the questions about your desk with: It is / They are and the prepositions in / on / under / next to.

- 1 Where are your pens?
- 2 Where is your rubber?
- **3** Where are your books?
- **4** Where is your dictionary?

Richard

Tom

Howard

Mary

lane

Faith

Susan

X

Justin

Graham

X

Linda

- **5** Where are your pencils?
- 6 Where is your pencil case?

4 I can talk about places in a town or city.

Look at the map. Make sentences with: There's / There isn't a ... and There are ... / There aren't any

There are two supermarkets. ...

supermarket café beach castle hotel museum park railway station cinema swimming pool bus station

